
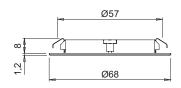
ATOM

EDGE LED SPOTLIGHT WITH WIDE PROJECTION



ATOM is designed for flush mounting with a Ø57mm hole and installation depth of only 8mm. It is installed in wooden panels with both through and blind holes. The fixing system, with two lateral springs, is quick and does not require any tool.





FEATURES

Material: thermoplastic polymers

Finish: satin nickel

Light source: SMD EDGE LED

Connector: Micro24 Wiring: 2000mm

Application type: wall units, under wall cabinets or

under shelves Installation: recess



UFORM CODE	WATT & VOLT	LIGHT COLOUR	FINISH	PER PACK
LG-ATOMNICKELNW	3W @ 24Vdc	Natural white	Satin Nickel	1
LG-ATOMNICKELWW	3W @ 24Vdc	Warm white	Satin Nickel	1

Led converter not included. To be ordered separately.

SET ATOM 3X without switch

UFORM CODE	WATT & VOLT	LIGHT COLOUR	FINISH	PER PACK
LG-ATOMNICKELNWX3	3x3W @ 230Vac	Natural white	Satin Nickel	Set of 3
LG-ATOMNICKELWWX3	3x3W @ 230Vac	Warm white	Satin Nickel	Set of 3

Led converter included.

ATOM SP SPACER

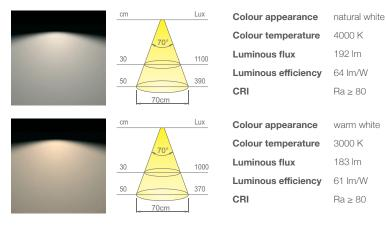
UFORM CODE	FINISH	
LG-STSPACERSP	Satin Nickel	

ATOM OB SPACER

UFORM CODE	FINISH	
LG-ANGSPACEROB	Satin Nickel	

TEL: 028 79651650

FAX: 028 79651652















ATOM SP SPACER

ATOM OB SPACER



NO-DOT EFFECT LED TECHNOLOGY

The device has a homogeneous and diffused light projection which is devoid of the speckled effect typical of traditional LED spotlights. ATOM also integrates a special optic, which appears neutral and uniform even when the appliance is off.

WARNING: All light fittings must be fitted by a qualified electrician. Care must be taken where lights are enclosed in a cabinet, ensuring there is adequate ventilation. Light fittings should not be fitted in the vicinity of flammable surfaces.



ORDER ONLINE UFORM.CO.UK